2-ブロモプロパンの rasH2 マウスを用いた 吸入による中期がん原性試験報告書

試験番号:0886

FIGURES

FIGURES

FIGURE 1 SURVIVAL ANIMAL RATE OF MALE rasH2 MICE IN THE 26-WEEK CARCINOGENICITY STUDY OF 2-BROMOPROPANE (INHALATION STUDY) SURVIVAL ANIMAL RATE OF FEMALE rasH2 MICE IN THE FIGURE 2 26-WEEK CARCINOGENICITY STUDY OF 2-BROMOPROPANE (INHALATION STUDY) FIGURE 3 BODY WEIGHT CHANGES OF MALE rasH2 MICE IN THE 26-WEEK CARCINOGENICITY STUDY OF 2-BROMOPROPANE (INHALATION STUDY) FIGURE 4 BODY WEIGHT CHANGES OF FEMALE rasH2 MICE IN THE 26-WEEK CARCINOGENICITY STUDY OF 2-BROMOPROPANE (INHALATION STUDY) FOOD CONSUMPTION CHANGES OF MALE rasH2 MICE IN THE FIGURE 5 26-WEEK CARCINOGENICITY STUDY OF 2-BROMOPROPANE (INHALATION STUDY) FIGURE 6 FOOD CONSUMPTION CHANGES OF FEMALE rasH2 MICE IN THE 26-WEEK CARCINOGENICITY STUDY OF 2-BROMOPROPANE (INHALATION STUDY)

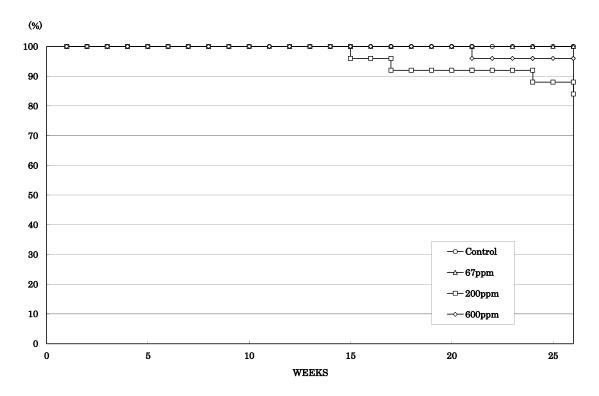


FIGURE 1 SURVIVAL ANIMAL RATE OF MALE rasH2 MICE IN THE 26-WEEK STUDY OF 2-BROMOPROPANE (INHALATION STUDY)

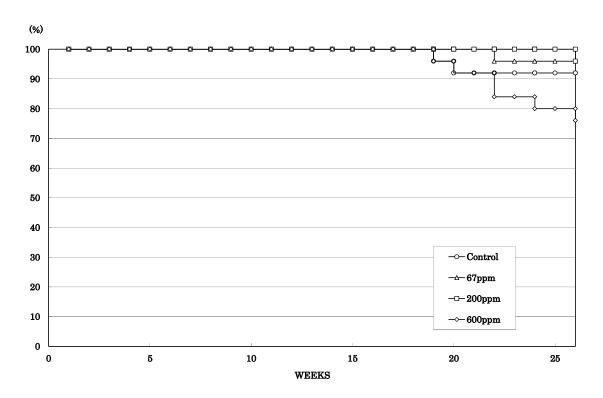


FIGURE 2 SURVIVAL ANIMAL RATE OF FEMALE rasH2 MICE IN THE 26-WEEK STUDY OF 2-BROMOPROPANE (INHALATION STUDY)

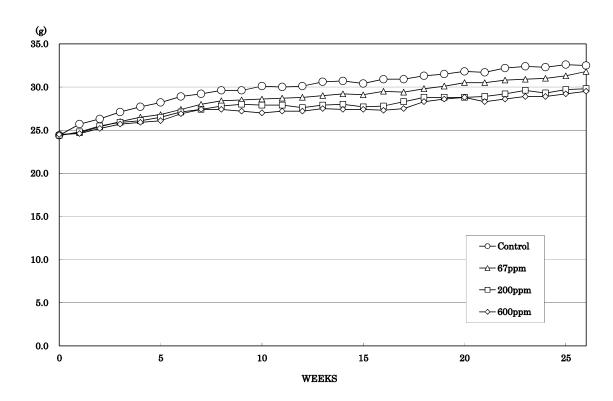


FIGURE 3 BODY WEIGHT CHANGES OF MALE rasH2 MICE IN THE 26-WEEK STUDY OF 2-BROMOPROPANE (INHALATION STUDY)

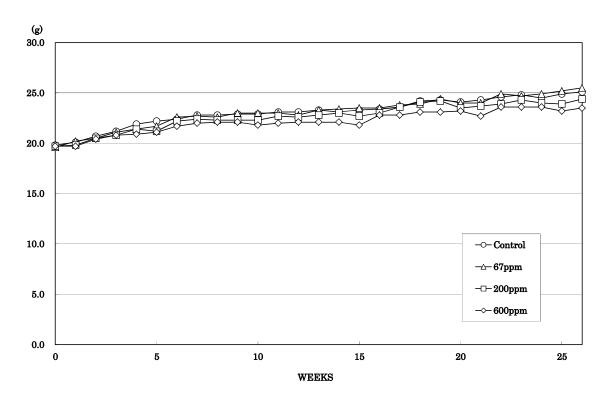


FIGURE 4 BODY WEIGHT CHANGES OF FEMALE rasH2 MICE IN THE 26-WEEK STUDY OF 2-BROMOPROPANE (INHALATION STUDY)

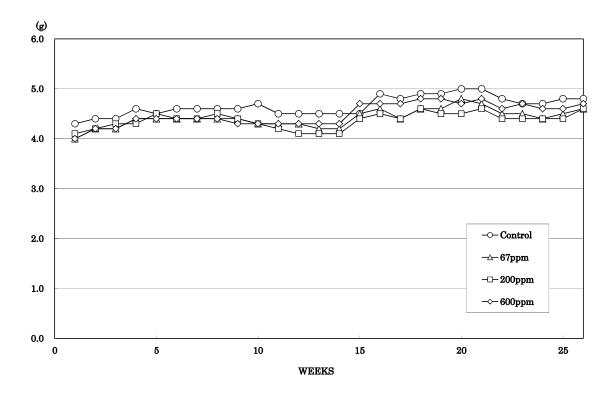


FIGURE 5 FOOD CONSUMPTION CHANGES OF MALE rasH2 MICE IN THE 26-WEEKSTUDY OF 2-BROMOPROPANE (INHALATION STUDY)

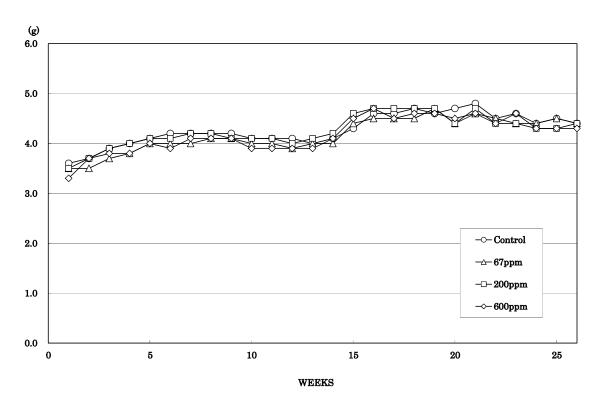


FIGURE 6 FOOD CONSUMPTION CHANGES OF FEMALE rasH2 MICE IN THE 26-WEEKSTUDY OF 2-BROMOPROPANE (INHALATION STUDY)