まんがでわかる



フォークリフトの安全衛生

Learn through Manga
Health and Safety for Forklifts



This audiovisual material has been created for the purpose of learning the basics of health and safety for workers who work with or around forklifts.





Let's look at the main causes of industrial injuries.

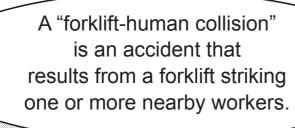
Injuries and deaths from industrial accidents

1	Collisions (including forklift-human collisions)	816 people
2	People or body parts being caught in, under, or between machinery or tools	769 people
3	Falls from elevated areas	424 people
4	Being struck by moving/falling objects	107 people
5	Slip and fall accidents	102 people

Reference: "Reports of Worker Deaths, Illnesses, or Injuries" (May 2020) by the Ministry of Health, Labor, and Welfare


The most common industrial injuries are collisions (including forklift-human collisions).















CASE 1



























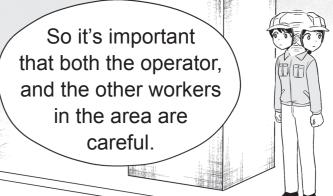
And you,
you need to follow
the workplace rules
when it comes to
off-limits areas!

Forklifts can turn in a small radius, and like in this instance, they could start moving suddenly.

So never ever get close to a forklift!



There are also areas in some facilities where the operator has limited visibility.





If you become injured, your family will worry.

We'll be careful.

CASE 2










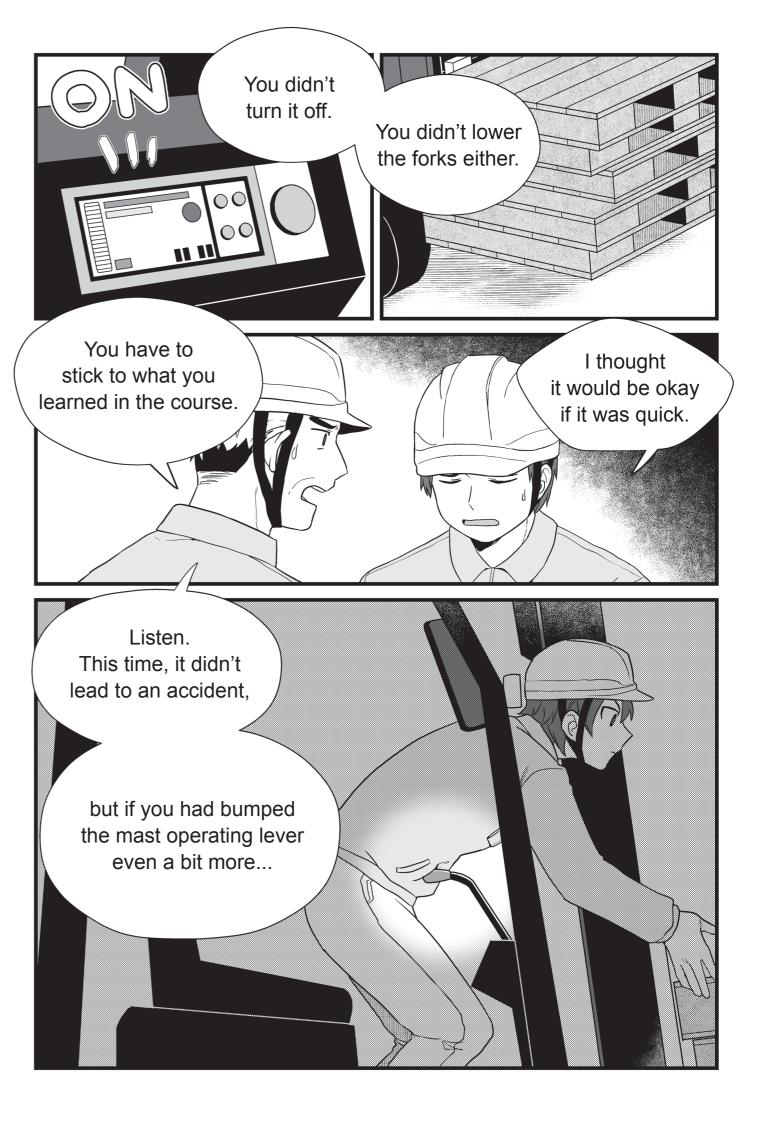




















CASE 3



so easily...





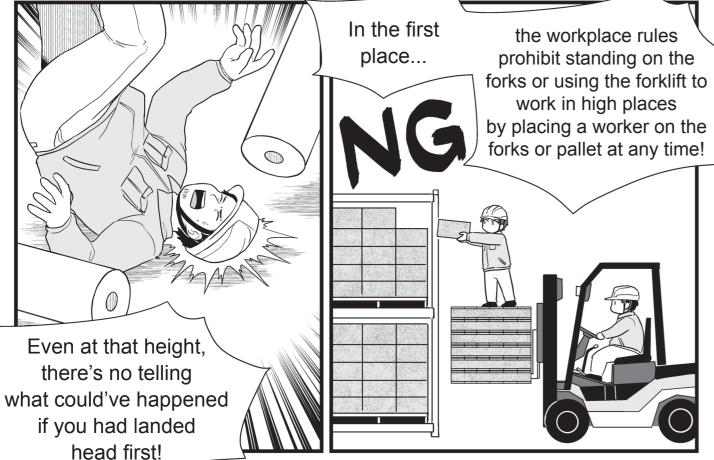




















These characters' clumsiness reminded me of someone.





Precautions to remember when working with forklifts

Certificate of Completion of Training Course

* For operating a forklift with a load capacity of less than 1t, one must complete special training.




In order to safely operate a forklift, one must complete the training course. Make sure to keep the certificate with you at all times.

2 Forklift zones




Do not go into forklift-only restricted areas, and don't get too close to a forklift in use at any time.

3 Getting caught in the machinery



Items loaded on a forklift must only be adjusted after lowering the forks and getting off of the forklift.

Falls from elevated areas



In principle, it is prohibited to have a person on the forks or pallet of a forklift.



Forklift work

Things to watch out for!

Tips for health and safety!



1 Watch out for people appearing unexpectedly!



2 Watch out for unbalanced loads!



3 Watch out for overloading and load collapse!



Watch out to ensure proper parking!




Learn through pictures

Know the dangers that can be found within the workplace!


Hazard Awareness Training

(Kiken Yochi Training/KYT)





These are the hazards!



Do not go into forklift-only restricted areas.



Do not overload a forklift.



Do not walk behind a forklift.

Do not make sudden turns.





Think carefully and see if you can spot any other possible hazards.

Learn through Manga

Health and Safety for Forklifts

Published in March 2021

Published by the Ministry of Health, Labor, and Welfare
Planning by Mizuho Information & Research Institute, Inc.
Cooperation by the Safety Education Teaching Materials Creators for
Land Freight Transportation and Forklifts
Produced by Sideranch Inc.



Contact information regarding this material
Safety Division,
Industrial Health and Safety Department,
Labor Standards Bureau,
Ministry of Health, Labor, and Welfare