アリルアルコールのrasH2マウスを用いた 吸入による中期発がん性試験報告書

試験番号:0926

FIGURES

FIGURES

- FIGURE 1 ALLYL ALCOHOL VAPOR GENERATION AND INHALATION EXPOSURE SYSTEM
- FIGURE 2 SURVIVAL RATE OF MALE rasH2 MICE IN THE MEDIUM-TERM CARCINOGENICITY STUDY OF ALLYL ALCOHOL (INHALATION STUDY)
- FIGURE 3 SURVIVAL RATE OF FEMALE rasH2 MICE IN THE MEDIUM-TERM CARCINOGENICITY STUDY OF ALLYL ALCOHOL (INHALATION STUDY)
- FIGURE 4 BODY WEIGHT CHANGES OF MALE rasH2 MICE IN THE MEDIUM-TERM CARCINOGENICITY STUDY OF ALLYL ALCOHOL (INHALATION STUDY)
- FIGURE 5 BODY WEIGHT CHANGES OF FEMALE rasH2 MICE IN THE MEDIUM-TERM CARCINOGENICITY STUDY OF ALLYL ALCOHOL (INHALATION STUDY)
- FIGURE 6 FOOD CONSUMPTION CHANGES OF MALE rasH2 MICE IN THE MEDIUM-TERM CARCINOGENICITY STUDY OF ALLYL ALCOHOL (INHALATION STUDY)
- FIGURE 7 FOOD CONSUMPTION CHANGES OF FEMALE rasH2 MICE IN THE MEDIUM-TERM CARCINOGENICITY STUDY OF ALLYL ALCOHOL (INHALATION STUDY)

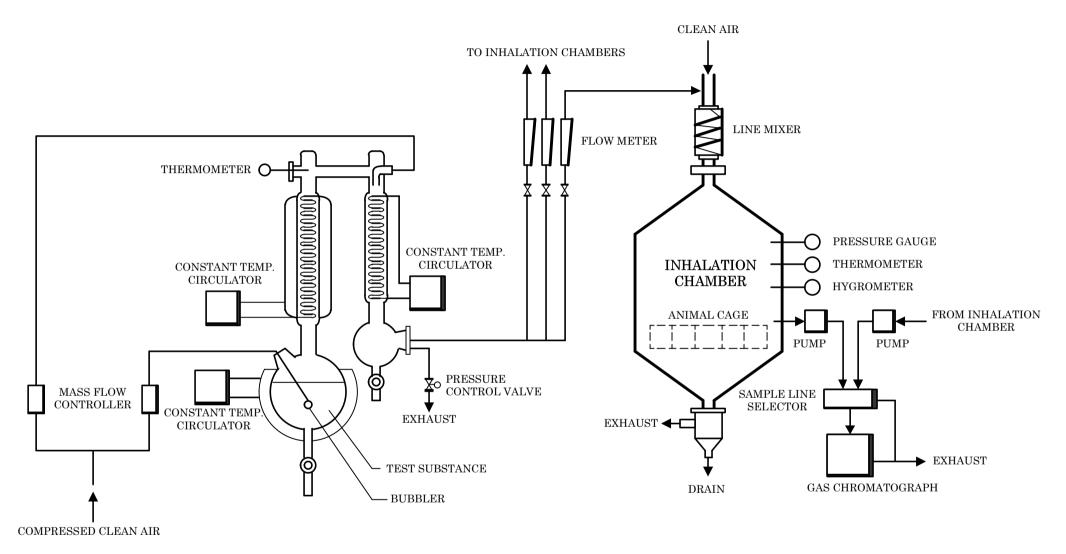


FIGURE 1 ALLYL ALCOHOL VAPOR GENERATION AND INHALATION EXPOSURE SYSTEM

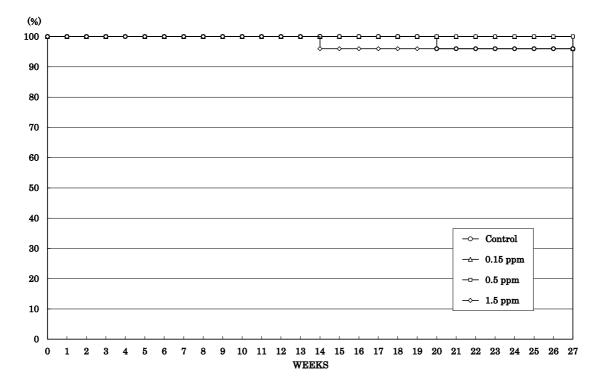


FIGURE 2 SURVIVAL RATE OF MALE rasH2 MICE IN THE MEDIUM-TERM CARCINOGENICITY STUDY OF ALLYL ALCOHOL (INHALATION STUDY)

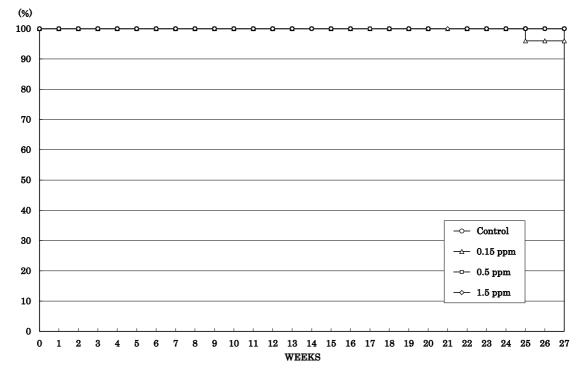


FIGURE 3 SURVIVAL RATE OF FEMALE rasH2 MICE IN THE MEDIUM-TERM CARCINOGENICITY STUDY OF ALLYL ALCOHOL (INHALATION STUDY)

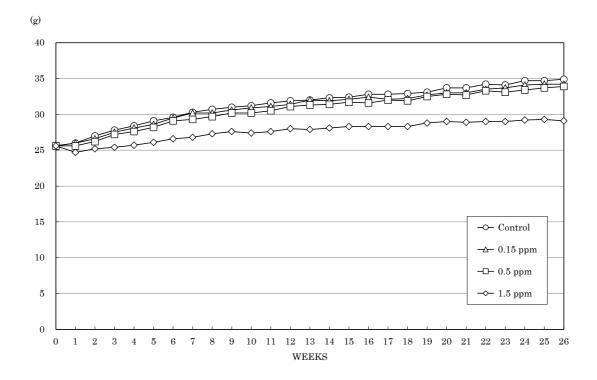


FIGURE 4 BODY WEIGHT CHANGES OF MALE rasH2 MICE IN THE MEDIUM-TERM CARCINOGENICITY STUDY OF ALLYL ALCOHOL (INHALATION STUDY)

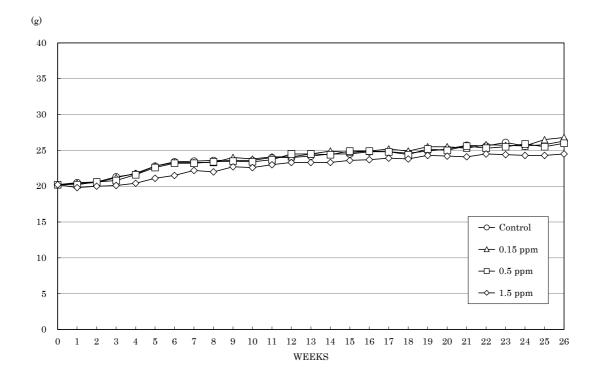


FIGURE 5 BODY WEIGHT CHANGES OF FEMALE rasH2 MICE IN THE MEDIUM-TERM CARCINOGENICITY STUDY OF ALLYL ALCOHOL (INHALATION STUDY)

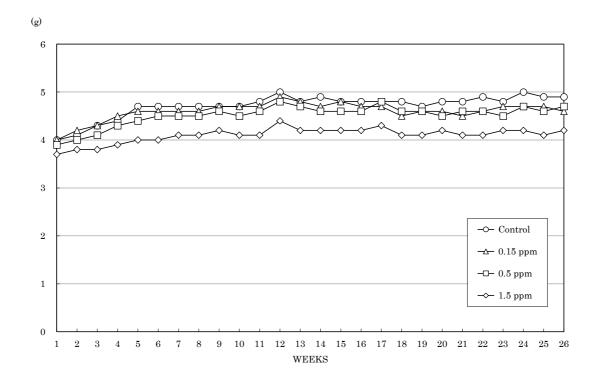


FIGURE 6 FOOD CONSUMPTION CHANGES OF MALE rasH2 MICE IN THE MEDIUM-TERM CARCINOGENICITY STUDY OF ALLYL ALCOHOL (INHALATION STUDY)

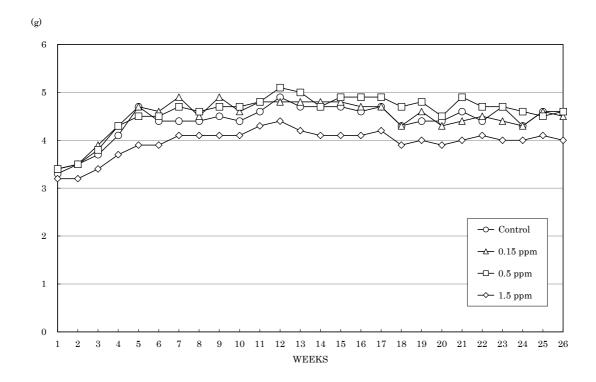


FIGURE 7 FOOD CONSUMPTION CHANGES OF FEMALE rasH2 MICE IN THE MEDIUM-TERM CARCINOGENICITY STUDY OF ALLYL ALCOHOL (INHALATION STUDY)